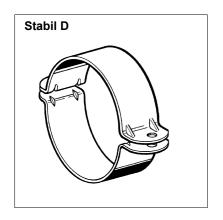
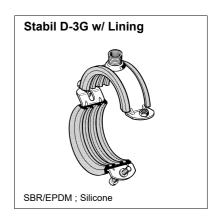


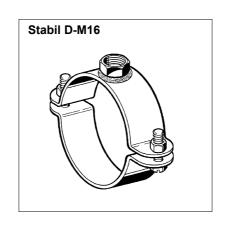
Products

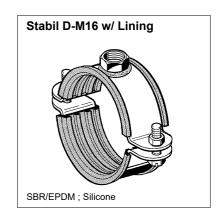


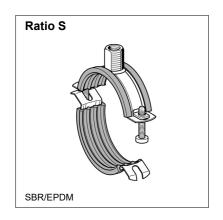


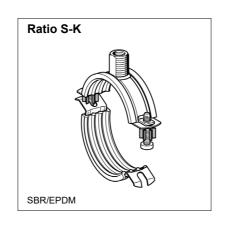


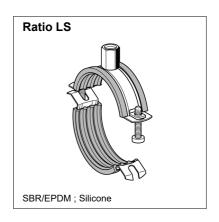


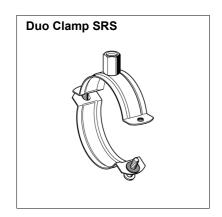


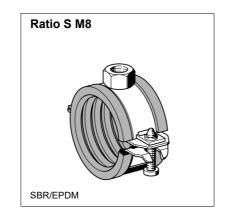






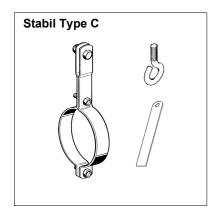




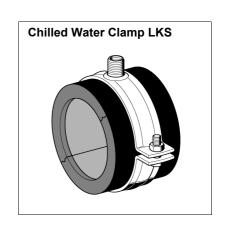


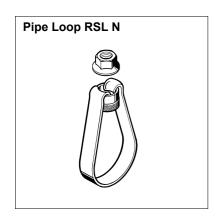


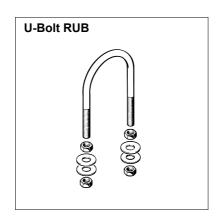
Products



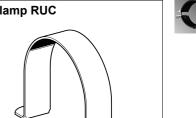











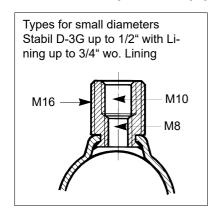


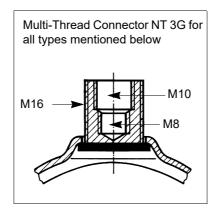


Adapter AD f/f



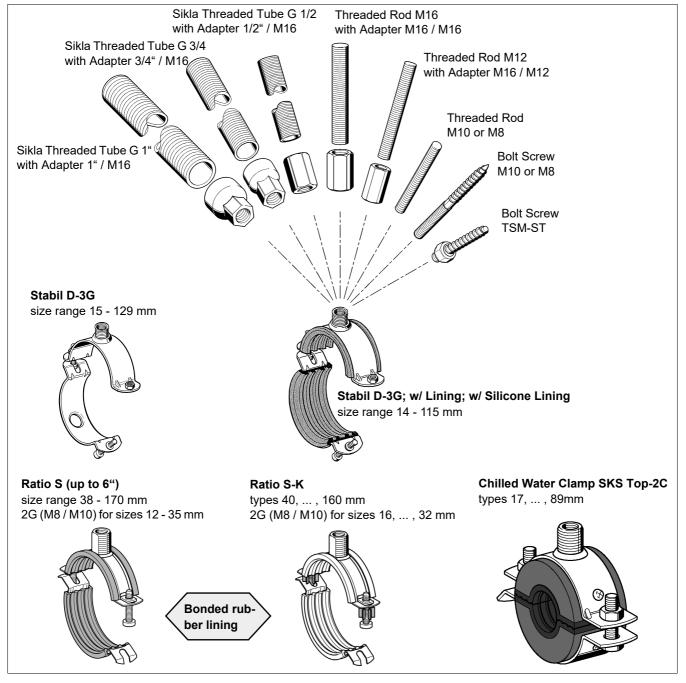
Connection options to pipe clamps with Triple-Thread Connector NT 3G (M16, M10, M8)





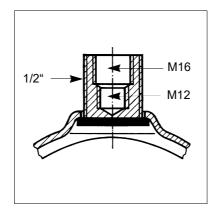
Each Triple Thread NT 3G has 1 external and 2 internal threads, offering multiple connection options.

Some Connecting Nuts are equipped with flats (width across flats 13 mm) for easy adjustment of the clamp using a spanner.

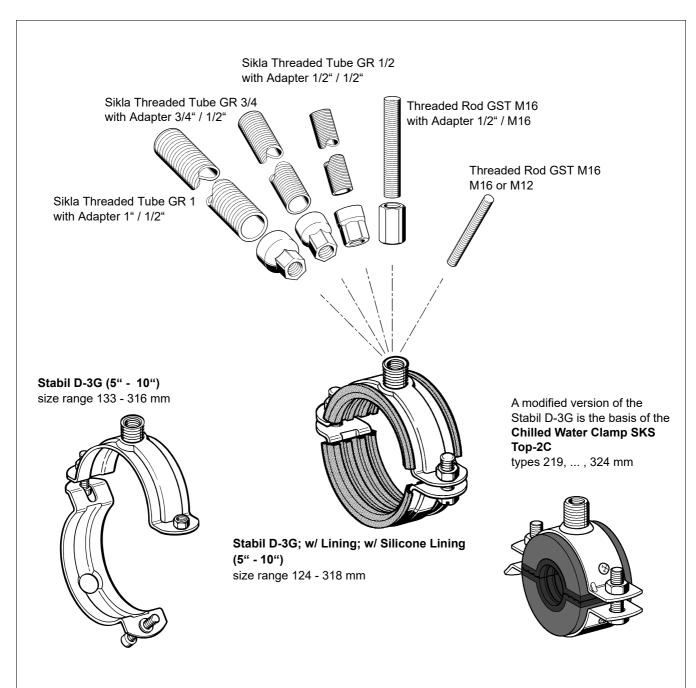




Connection options to pipe clamps with Triple-Thread Connector NT 3G (1/2", M16, M12)



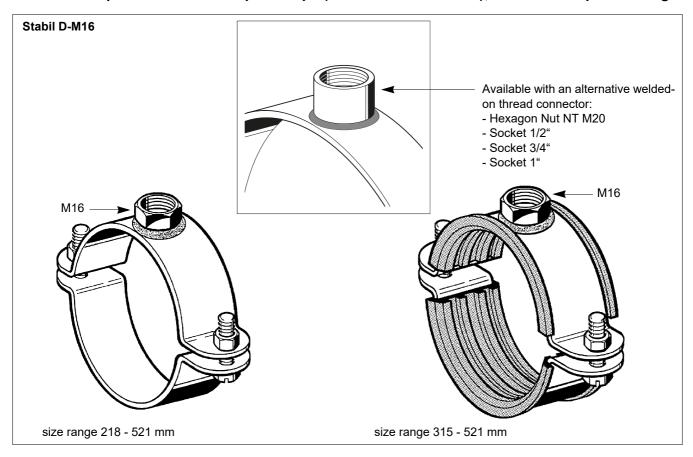
In public areas and industrial plants, especially for bigger pipe diameters the Stabil series should be used.







Connection options to Stabil D Pipe Clamps (from 218mm onwards); Sound Absorption Lining



Sound Absorption Lining for Pipe Clamps

Material	Colour	Temperature range [°C]				Suitable for pipes made from			
							Steel	VA	Plastic
SBR / EPDM	black	-50	+110				•	•	1)
SBR / EPDM	beige	-50	+110				•	•	•
Silicone ^{2) 3)}	red	-60		+200	temporary +300		•	•	•
Ceramic Fibre Tape, self-ad- hesive	white					+500	•	•	0

¹⁾ not suitable for PVC / suitable for PE, PP, PB.

Note:

DIN 4102 Sikla Sound Absorption Lining SBR/EPDM and Silicone belongs to fire classification B2.

partially suitable

o not suitable

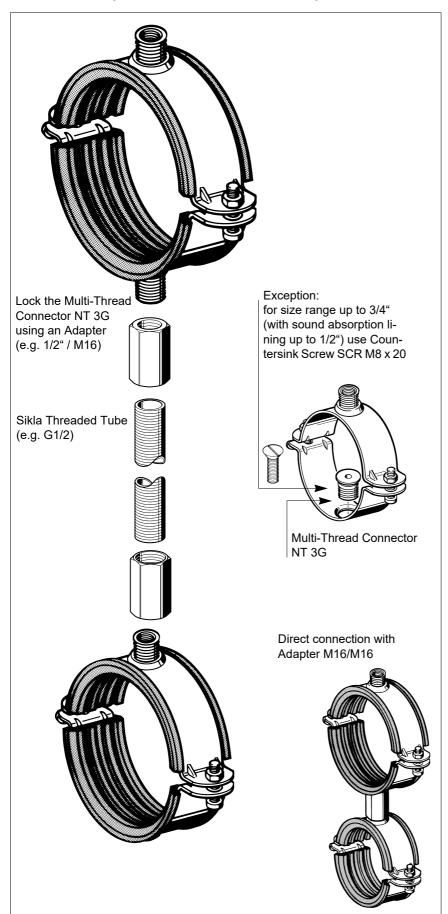
²⁾ not permitted in certain areas (e.g. paint shops in the automotive industry)

³⁾ approved by VdS.

suitable

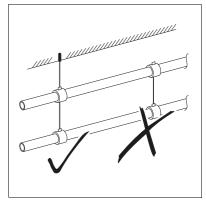


Connection options to Stabil D-3G: Suspension



Note:

▶ Pipes have to be attached directly to the building structure. They must not be used to fasten other components (based on EN 806-4: 2010-06)





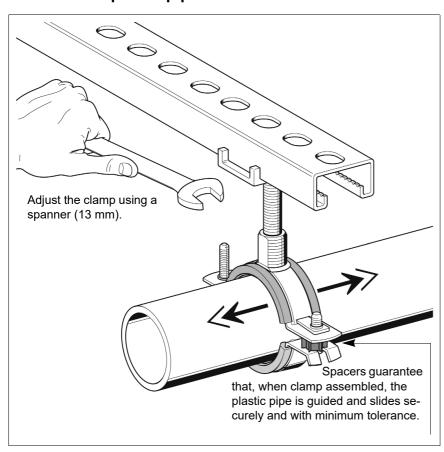
- correct: a second pipe may be suspended to a pipe clamp which has been fixed to the building structure.
- **X** wrong: a pipe should not be suspended from another pipe.

Caution!

This arrangement is only permissible when the pipes connected do not expand in alternate directions.



Ratio S-K for plastic pipes



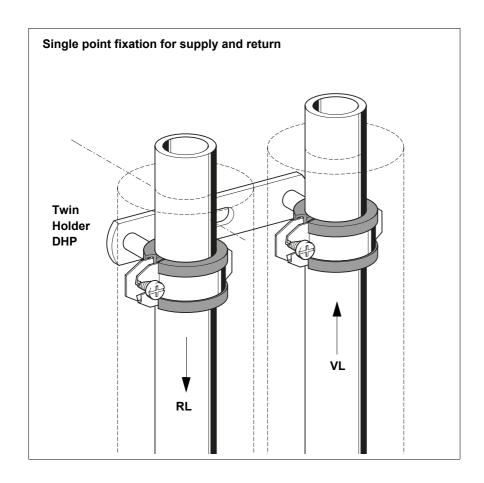
Two-piece Pipe Clamp with spacers and sound absorption lining for smooth, noiseless sliding of plastic pipes.

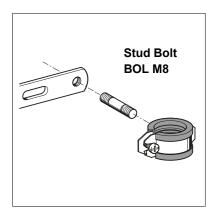
Note:

In order to cater for frictional forces, Ratio S-K clamps have to be fixed in short distance to the building structure or to a solid base.

The form-fitted rubber profile is sticked in the clamp. This alleviates the installation of pipes and secures the sliding.

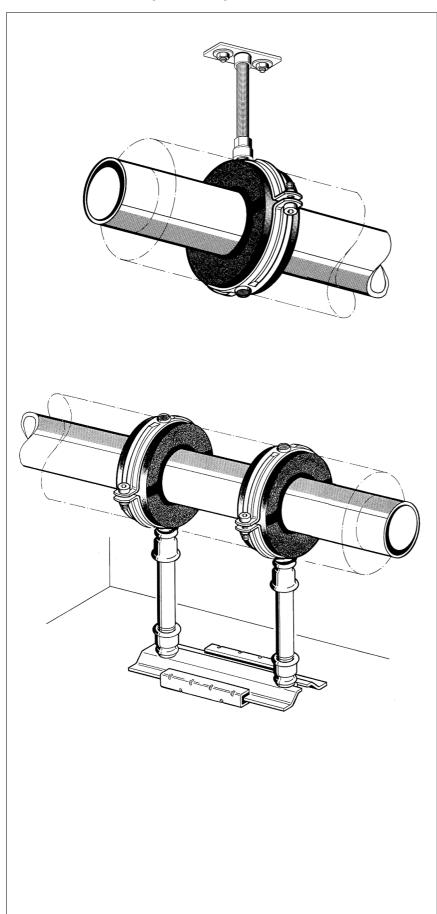
The compound of the rubber, prevents diffusion of plasticisers into the plastic pipe.







Chilled Water Clamp SKS Top-2C



Used for chilled water pipes and refrigeration pipework installations. In these cases, the installation of metal pipe clamps directly to the pipe walls is not permitted.

- The insulation of the chilled water clamp (two-part foam technique) prevents cold bridging with the pipe wall and thereby also avoids corrosion.
- The insulation insert made up of PUR (polyurethane foam sp. gr. 250kg/m3) is securely bonded to the clamp
- No sealant is required. The surface of the chilled water remains clean and permits a diffusion-resistant insulation against the pipe wall.
- Secure adhesion by means of the insulation insert lining (synthetic rubber) according to test of FIW Munich.
- PUR foam ensure a reliable compensation of pipe dia. tolerances and a first class sound absorption with an insert loss up to 25dB(A).

Note:

Pipes containing chilled fluids contract when operational, therefore movement must be allowed for in the pipe support.





Chilled Water Clamp LKS

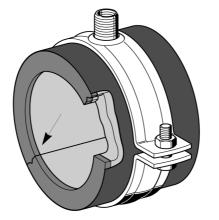
Configuration and characteristics

Insulation element consists of 2 form-joined layers of PUR coated with a black aluminum foil, complete with pipe clamp.

The insulation insert is already bonded into the pipe clamp thus removing the need to assemble on site.

At both open end-faces, polyurethane foam for optimal adhesion with adjoining insulation to pipes. e.g. PE-foam or foamglas for common insulation thicknesses:

LKS H for 13 mm LKS M for 19 mm LKS T for 32 mm.



A low-priced alternative made of PUR rigid foam (specific gravity 120 kg/m³) has the best insulating properties by low thermal conductivity.

Application

Suitable for secure prevention of condensation water at the pipe support.

An optimal diffusion-tight connection with the pipe insulation is easily and safely achieved by fixing usual insulation materials to the clamp faces using adhesive.

Note:

PUR elements with low density require careful storage, handling and installation.

Connection and pipe span

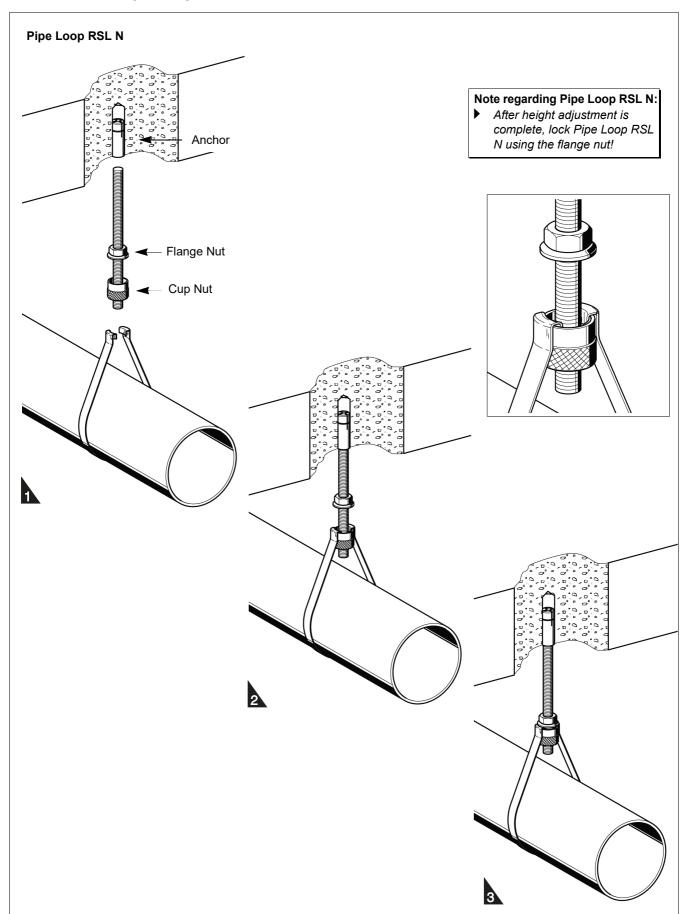
On-site connection with Adapter AD and Threaded Tube GR, in case of pipe expansion > 3 mm Slide Element GLE has to be used.

The effective span based on DIN 1988 may be applied for LKS H (all types) and LKS M (15 ... 168), from LKS M 219 up to max. 5 m.

Multi-Thread Connector
M8 / M10
M12 / M16 / 1/2"
M16



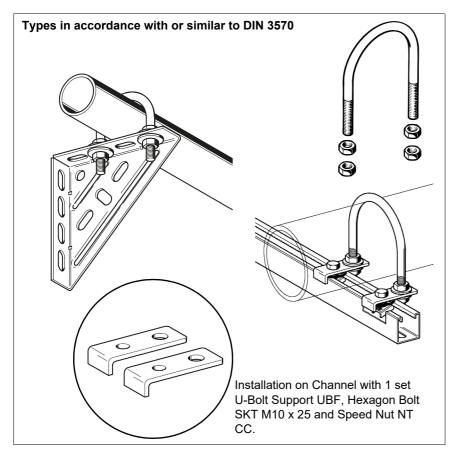
Installation of Pipe Loops







Installation Guidelines for the Use of U Bolt RUB and U Clamp RUCI



Scope of delivery always includes 4 nuts.

U bolts should be installed vertically. Using them horizontally can result in high bending stresses on the clamp.

Note:

U Bolts should preferably be used as Guided Supports.

